

Annual Report 2014



VISION:

To prevent and cure liver disease

MISSION:

To advance and disseminate the science and practice of hepatology, and to promote liver health and quality patient care

2014 was an exciting year for AASLD, highlighted by strong attendance at our meetings, and the launch of new initiatives to extend educational reach to primary care physicians. Three new practice guidelines were published, and AASLD worked with the Infectious Diseases Society of America to fund and develop HCV Guidance in collaboration with the International Antiviral Society—USA.

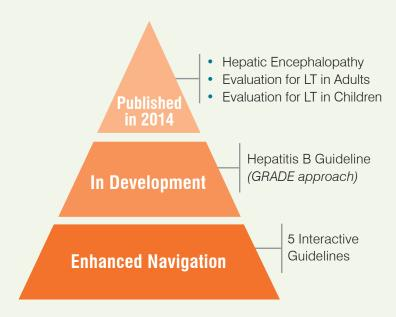
The AASLD Foundation was established in July 2014. The Foundation is home to the Research and Career Development Awards program, which awarded more than \$1.5 million to clinicians and investigators in 2014.

Membership continues to grow, with more than half of the 4,445 AASLD members considering AASLD their professional home. In addition, a new, more user-friendly website was launched in late 2014.

Contents

Practice Guidelines	. 1
HCV Guidance Website	. 1
Meetings & Education	. 1
Special Interest Groups	. 2
New Member Category	. 2
AASLD Membership Growth	. 2
Building On Our Strength	. 3
Public Policy	. 3
New AASLD Website	. 3
2013 Financial Report	. 4
2014 Financial Report	. 6
2014 Change in Fiscal Year	. 7
2014 Governing Board	. 8
In Remembrance	8

Practice Guidelines



www.aasld.org/practiceguidelines

HCV Guidance Website

Launched January 2014



Meetings & Education



Special Interest Groups



Acute on Chronic Liver Failure



Liver Cell Biology in Hepatic Disease



Cholestatic Liver Disorders



Liver Fibrosis

and Surgery

Disorders



Hepatitis C





Pediatric Liver



Hepatobiliary Neoplasia



Portal Hypertension

Liver Transplantation



Hepatotoxicity



Steatosis and Steatohepatitis

New in **2014**



Clinical Practice

www.aasld.org/SIG

New Member Category

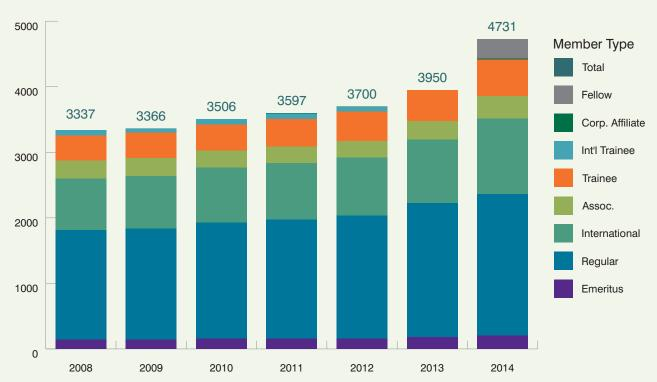
Fellow of AASLD (FAASLD)





www.aasld.org/fellows

AASLD Membership Growth








The Public and Clinical Policy Committee guides AASLD through its advocacy program. Yearly Committee highlights include Liver Capitol Hill Day, organized by AASLD and conducted with an informal coalition of patient advocacy groups. The March 2014 effort involved a group of 30 doctors, patients, and advocates visiting legislators. Meetings with Federal agencies and NIH Institutes occur in July and include both Committee members and the Governing Board.

New AASLD Website

Launched December 2014



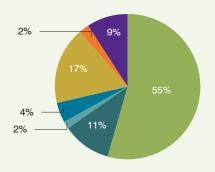
www.aasld.org

2013 Financial Report

Statement of Financial Position as of December 31, 2013
With Summarized Financial Information For 2012

Revenue 2013

Annual Meeting	\$7,327,818
Awards & Grants	\$1,446,775
Professional Relations, Fundraising, & Other	\$218,512
Meetings & Education	\$593,967
Publications	\$2,318,117
Rental Income	\$296,491
Membership	\$1,221,690

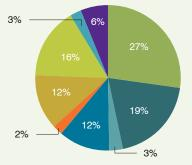


Assets

Assets		
CURRENT ASSETS	2013	2012
Cash and cash equivalents	\$4,785,236	\$6,480,934
Investments—Reserve & Endowments	31,127,283	24,535,745
Investments—Liver Research Fund	7,694,717	6,721,312
Contributions receivable, current portion	498,325	829,405
Accounts receivable	709,182	785,510
Prepaid expenses	157,366	212,821
Total current assets	44,972,109	39,565,727
FIXED ASSETS		
Office condominium	8,084,528	8,081,872
Furniture & equipment	474,976	444,167
Less: Accumulated depreciation	8,559,504	8,526,039
& amortization	(1,929,483)	(1,650,653)
Net fixed assets	6,630,021	6,875,386
OTHER ASSETS		
Contributions receivable, net of current portion	-	132,225
Deferred financing cost, net of accumulated amortization of \$35,089	106,844	111,575
Deferred compensation investments	214,060	159,673
Deposits	94,789	83,978
Total other assets	415,693	487,451
Total assets	\$52,017,823	\$46,928,564

Expenses 2013

Annual Meeting	\$3,690,435
Awards & Grants	\$2,607,497
Communications	\$387,889
■ Meetings & Education	\$1,546,217
Professional Relations	\$301,626
Publications	\$1,643,424
Leadership, IT & F&A	\$2,102,505
FR/Liver Research Fund	\$345,914
■ Membership	\$806,124



Liabilities and Net Assets

Total liabilities & net assets

CURRENT LIABILITIES	2013	2012
Current portion of notes payable	\$164,445	\$161,299
Current portion of bonds payable	100,000	100,000
Accounts payable & accrued expenses	966,454	1,089,304
Deferred revenue:		
Membership dues	637,586	552,040
Meeting registrations & exhibits	28,623	6,480
Grants & awards payable	1,562,795	1,433,045
Total current liabilities	3,459,903	3,342,168
LONG-TERM LIABILITIES		
Notes payable, net of current portion	3,261,462	3,425,907
Bonds payable, net of current portion	3,200,000	3,300,000
Interest rate swap obligations	1,431,853	2,446,042
Deferred compensation liability	214,060	159,673
Total long-term liabilities	8,107,375	9,331,622
Total liabilities	11,567,278	12,673,790
NET ASSETS		
Unrestricted		
Undesignated	23,558,898	18,033,601
Board-designated	8,672,191	8,235,928
Total unrestricted	32,231,089	26,269,529
Temporarily restricted	4,157,606	3,923,395
Permanently restricted	4,061,850	4,061,850
Total net assets	40,450,545	34,254,774

\$52,017,823 \$46,928,564

2013 2012

	Unrestricted	Temporarily Restricted	Permanently Restricted	Total	Total
Revenue					
Annual Meeting	\$7,290,298	\$37,520	-	\$7,327,818	\$6,668,577
Meetings & Education	593,967	-	-	593,967	608,148
Membership Dues	1,221,690	-	-	1,221,690	1,172,238
Professional Relations	27,922	-	-	27,922	45,000
Publications, Hepatology & Liver Transplantation Journals	2,318,117	-	-	2,318,117	2,329,996
Research & Fellowship Awards	-	1,446,775	-	1,446,775	1,196,975
Rental income	296,491	-	-	296,491	225,678
Fundraising	175,540	-	-	175,540	-
In-kind contribution	14,250	-	-	14,250	14,500
Fundraising Campaign/Liver Research	-	-	-	-	44,611
Other	800	-	-	800	476
Net assets released from donor restrictions	1,950,654	(1,950,654)	-	-	-
Total revenue	13,889,729	(466,359)	-	13,423,370	12,306,199
Expenses					
Program Services:					
Annual Meeting	3,690,435	-	-	3,690,435	3,042,586
Professional Relations	301,626	-	-	301,626	219,278
Publication Journals	1,643,424	-	-	1,643,424	1,499,507
Communications	387,889	-	-	387,889	263,206
Research & Fellowship Awards	2,607,497	-	-	2,607,497	2,319,234
Meetings & Education	1,546,217	-	-	1,546,217	1,623,760
Clinical & Public Policies	274,131	-	-	274,131	265,425
Membership Development & Website	806,124	-	-	806,124	921,921
Total program services	11,257,343	-	-	11,257,343	10,154,917
Supporting Services:			-		
Governance, Executive & Administration	2,102,505	-	-	2,102,505	1,672,856
Fundraising	345,914	-	-	345,914	226,148
Total supporting services	2,448,419	-	-	2,448,419	1,899,004
Total expenses	13,705,762	-	-	13,705,762	12,053,921
Change in net assets before other items	183,967	(466,359)	-	(282,392)	252,278
Other Items					
Investment income	4,763,405	700,570	-	5,463,975	3,773,256
Unrealized gain on interest rate swap obligation	1,014,188	-	-	1,014,188	15,144
Change in net assets	5,961,560	234,211	-	6,195,771	4,040,678
Net assets at beginning of year	26,269,529	3,923,395	4,061,850	34,254,774	30,214,096
Net assets at end of year	\$32,231,089	\$4,157,606	\$4,061,850	\$40,450,545	\$34,254,774

2014 Financial Report

Statement of Financial Position as of June 30, 2014

2014

123,698

Total net assets

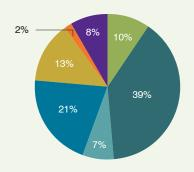
Total liabilities & net assets

3,603,938

\$55,545,270

Revenue 2014

Annual Meeting	\$720,002
Awards & Grants	\$2,916,144
Professional Relations, Fundraising, & Other	\$523,945
Meetings & Education	\$1,545,532
Publications	\$1,011,904
Rental Income	\$119,632
Membership	\$621.316



Expenses 2014

Annual Meeting	\$249,143
Awards & Grants	\$1,684,866
Policies & Communications	\$292,822
■ Meetings & Education	\$1,234,716
Professional Relations	\$175,004
Publications	\$733,866
Leadership, IT & F&A	\$1,233,530
FR/Liver Research Fund	\$229,079
Membership	\$501,995



Assets

Deposits

Total other assets

Total assets

CURRENT ASSETS

CURREINI ASSETS	2014
Cash and cash equivalents	\$2,659,382
Investments—Reserve & Endowments	32,817,150
Investments—Liver Research Fund	8,367,254
Contributions receivable, current portion	679,825
Accounts receivable	469,010
Prepaid expenses	434,777
Total current assets	45,427,398
FIXED ASSETS	
Office condominium	8,084,528
Furniture & equipment	486,253
Less: Accumulated depreciation	8,570,781
& amortization	(2,056,847)
Net fixed assets	6,513,934
OTHER ASSETS	
Contributions receivable, net of current portion	3,187,241
Deferred financing cost, net of accumulated amortization of \$37,455	104,478
Deferred compensation investments	188,521

Liabilities and Net Assets

2014
\$166,095
100,000
577,724
601,390
663,744
1,764,750
3,873,703
3,177,996
3,200,000
1,726,561
188,521
8,293,078
12,166,781
22,723,220
8,847,785
31,571,005
7,745,634
4,061,850

43,378,489

\$55,545,270

2014 Change in Fiscal Year

From calendar year to a June 30 fiscal year end. Fiscal year 2014 was a 6-month fiscal year (January 1 to June 30, 2014).

	2017			
	Unrestricted	Temporarily Restricted	Permanently Restricted	Total
Revenue				
Annual Meeting	\$12,235	\$707,767	-	\$720,002
Meetings & Education	558,084	987,448	-	1,545,532
Membership Dues	621,316	-	-	621,316
Professional Relations	-	498,405	-	498,405
Publications, Hepatology & Liver Transplantation Journals	1,011,904	-	-	1,011,904
Research & Fellowship Awards	193,524	2,722,620	-	2,916,144
Rental income	119,632	-	-	119,632
Fundraising	20,040	-	-	20,040
In-kind contributions	5,500	-	-	5,500
Net assets released from donor restrictions	1,549,726	(1,549,726)	-	-
Total revenue	4,091,961	3,366,514	-	7,458,475
Expenses				
Program Services:				
Annual Meeting	249,143	-	-	249,143
Professional Relations	175,004	-	-	175,004
Publication Journals	733,866	-	-	733,866
Communications	155,385	-	-	155,385
Research & Fellowship Awards	1,684,866	-	-	1,684,866
Meetings & Education	1,234,716	-	-	1,234,716
Clinical & Public Policies	137,437	-	-	137,437
Membership Development & Website	501,995	-	-	501,995
Total program services	4,872,412	-	-	4,872,412
Supporting Services:				
Governance, Executive & Administration	1,233,530	-	-	1,233,530
Fundraising	229,079	-	-	229,079
Total supporting services	1,462,609	-	-	1,462,609
Total expenses	6,335,021	-	-	6,335,021
Change in net assets before other items	(2,243,060)	3,366,514	-	1,123,454
Other Items				
Investment income	1,877,683	221,514	-	2,099,197
Unrealized loss on interest rate swap obligations	(294,707)	-	-	(294,707)
Change in net assets	(660,084)	3,588,028	-	2,927,944
Net assets at beginning of period	32,231,089	4,157,606	4,061,850	40,450,545
Net assets at end of period	\$31,571,005	\$7,745,634	\$4,061,850	\$43,378,489

2014 Governing Board

President

Adrian M. Di Bisceglie MD, FACP, FAASLD Saint Louis University St Louis, MO

President-Elect

Gyongyi Szabo MD, PhD, FAASLD University of Massachusetts Worcester, MA

Secretary

Gary L. Davis, MD, FAASLD Simpsonville, SC

Treasurer

W. Ray Kim, MD, FAASLD Stanford University Stanford, CA

Past-President

J. Gregory Fitz, MD, FAASLD University of Texas Southwestern Dallas, TX

Councilors

Keith D. Lindor, MD, FAASLD Arizona State University Phoenix, AZ Anna Suk-Fong Lok, MD, FAASLD

University of Michigan Ann Arbor, MI

Ronald J. Sokol, MD, FAASLD University of Colorado Aurora, CO

Councilors-At-Large

Raymond T. Chung, MD, FAASLD Massachusetts General Hospital Boston, MA Susan Orloff, MD Oregon Health and Science University Portland, OR

K. Rajender Reddy, MD, FAASLD University of Pennsylvania Philadelphia, PA



In Remembrance

Andrew Burroughs, FRCP Burton Combes, MD George C. Fuller, PhD Pamela A. Hale, RN, BSN



1001 North Fairfax Street, Suite 400 | Alexandria, VA 22314 Phone: 703-299-9766 | Fax: 703-299-9622 | www.aasld.org